DRY MILLING WITH A PLUS.

The 5-axis milling machine for dry machining.





THE TOP SELLER FOR DENTAL LABORATORIES.



Feature variety in a powerful machine

With the K5+, our top seller among the 5-axis milling machines, you can machine a particularly wide range of materials and indications (blanks up to 40 mm in height).


Revolutionary technologies such as DIRECT**DISC** Technology for one-handed and tool-free blank clamping and an integrated ionizer, which largely neutralizes the static charge of plastic chips such as PMMA and thus considerably reduces the cleaning effort, help you to achieve this.

In addition, the particularly stable machine bed design made of a solid cast body reduces vibration and ensures first-class machining results – even when milling cobalt chrome.

Everything under control

In the machine's practical accessories drawer, tools and material blanks are well organized and immediately at hand. An Administered Tool Board for milling tools is also integrated into the drawer. Its numbered slots are managed via the DENTAL**CAM** software, resulting in an active tool pool of 30 pieces in total.







KS+ accessories: With the appropriate holders, you can also easily fabricate block materials as well as CoCr prefab abutments.



Basic version K5:

For interested customers the basic model K5 is still available in our portfolio. With this version some features like ionizer, camera and the tool-free blank clamping with DIRECT**DISC** TECHNOLOGY are omitted.

FEATURES AND BENEFITS? LOTS OF THEM!



Exceptional precision

- Restorations in ultra HD
- Premium spindle with 4-fold hybrid ceramic ball bearings for highest running accuracy
- 3 µm repetition accuracy



Absolute independence

- Sheer unlimited material accessibility in 98 mm disc format, separate block and prefab abutment holders available
- Covers the broadest range of indications, due to ±35° rotation angle in the 5th axis, and up to 40 mm discs



Tremendous stability

- Mills the toughest materials on the market, incl. CoCr
- Powerful 500 watt spindle and 60,000 rpm
- Heavy industrial quality for maximum rigidity
- Solid cast body for the lowest vibrations



Outstanding reliability

- 100% engineered and manufactured in Germany
- Sophisticated sealing air concept to protect mechanics, electronics, and spindle
- 24-month warranty



Highly economical

- Ionizer and improved air circulation for easy machine cleaning
- DIRECT**DISC** Technology for revolutionary disc clamping
- Automatic changer for 16 tools
- Webcam in the working chamber for remote monitoring and service
- Ethernet interface for stable connection
- Very easy operation via DENTAL-CAM software with DIRECTMILL

 included in scope of delivery and without license fees

MATERIAL, MANUFACTURER, INDICATION. ENJOY THE FREEDOM OF CHOICE.

Anything goes: discs, blocks, and abutments									
Composites	Plastics Wax	Glass ceramics		Zirconia		Titanium	CoCr		
Maximum freedom of indication									
Crown Bridge	Inlay Onl	ay	Abutment		Telescopic crown		Model plate		
Model cast	Occlusal sp	Occlusal splint		Model tooth		plant bar	Veneer		
Drilling template	Denture	Denture		Secondary crown		etained bridge	Protrusion splint		

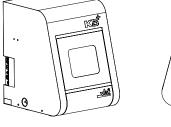


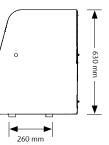
"The K5+ gives me the accuracy and speed for crown and bridge, removable and implant cases that I need in my busy lab. I cannot afford to compromise, I need to be as efficient as possible. With the vhf K5+ I found the right tool to succeed."

Amir Juzbasic CEO Lintec Dental Labs

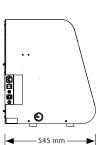
A MATTER OF FACTS.

Fields of application Dry machining Materials Plastic materials, wax, zirconia, composites, CoCr, model plaster - Blanks, height 10-40 mm, diameter 98.5 mm - Blanks, beight 10-40 mm, diameter 98.5 mm - Blocks up to 45 × 20 × 20 xm Indications Crowns, bridges, fully anatomical crowns and bridges, inlays, onlays, abutments, telescopic crowns, models, model castin splints, implant bars, veneers, drilling templates, dentures, table tops etc. BASE SYSTEM Construction Housing Sheet steel housing, white high-gloss lacquer finish with working chamber flap and accessories drawer Number of axes 5 Linear axes Precision ball screws, rolled version - motors with resolution < 1 µm - ground precision guides made of high-alloyed steel - accuracy ± 0.003 mm Rotary axis Backlash-free Harmonic-Drive® with highest concentricity - rotation angle: 360°, infinite A-axis Precision ball screw with rotary transmission - angle of rotation: ± 35° · axis arrangement in the workpiece B-axis S-axis simultaneous control electronics with continuous path progression and dynamic pre-calculation - hardware-based ro operating system with standardized instruction set · FPGA-integrated processor - updateable hardware - real-time path cal dedicated hardware engines in the FPGA - four-quadrant control of the motors for particularly smooth running - multiple a digital I/Os for controlling the peripherals - integrated inverter for synchronous and asynchronous motors, electro	repetition eal-time culation via nalogue and							
- Blanks, height 10-40 mm, diameter 98.5 mm - Blocks up to 45 × 20 × 20 mm Indications Crowns, bridges, fully anatomical crowns and bridges, inlays, onlays, abutments, telescopic crowns, models, model castin splints, implant bars, veneers, drilling templates, dentures, table tops etc. BASE SYSTEM Construction Machine bed made of solid cast aluminum body Housing Sheet steel housing, white high-gloss lacquer finish with working chamber flap and accessories drawer Number of axes 5 Linear axes Precision ball screws, rolled version - motors with resolution < 1 µm - ground precision guides made of high-alloyed steel - accuracy ± 0.003 mm	repetition eal-time culation via nalogue and							
Indications Crowns, bridges, fully anatomical crowns and bridges, inlays, onlays, abutments, telescopic crowns, models, model castin splints, implant bars, veneers, drilling templates, dentures, table tops etc. BASE SYSTEM Construction Machine bed made of solid cast aluminum body Housing Sheet steel housing, white high-gloss lacquer finish with working chamber flap and accessories drawer Number of axes 5 Linear axes Precision ball screws, rolled version · motors with resolution < 1 µm · ground precision guides made of high-alloyed steel · A:-/N-/Z-axis	repetition eal-time culation via nalogue and							
BASE SYSTEM Construction Machine bed made of solid cast aluminum body Housing Sheet steel housing, white high-gloss lacquer finish with working chamber flap and accessories drawer Number of axes 5 Linear axes Precision ball screws, rolled version · motors with resolution < 1 µm · ground precision guides made of high-alloyed steel · X-/Y-/Z-axis	eal-time culation via nalogue and							
ConstructionMachine bed made of solid cast aluminum bodyHousingSheet steel housing, white high-gloss lacquer finish with working chamber flap and accessories drawerNumber of axes5Linear axesPrecision ball screws, rolled version · motors with resolution < 1 µm · ground precision guides made of high-alloyed steel ·	eal-time culation via nalogue and							
Housing Sheet steel housing, white high-gloss lacquer finish with working chamber flap and accessories drawer Number of axes 5 Linear axes Precision ball screws, rolled version · motors with resolution < 1 µm · ground precision guides made of high-alloyed steel · accuracy ± 0.003 mm	eal-time culation via nalogue and							
Number of axes 5 Linear axes Precision ball screws, rolled version · motors with resolution < 1 µm · ground precision guides made of high-alloyed steel · accuracy ± 0.003 mm	eal-time culation via nalogue and							
Linear axes Precision ball screws, rolled version · motors with resolution < 1 µm · ground precision guides made of high-alloyed steel · accuracy ± 0.003 mm	eal-time culation via nalogue and							
X-/Y-/Z-axis accuracy ± 0.003 mm Rotary axis Backlash-free Harmonic-Drive® with highest concentricity · rotation angle: 360°, infinite A-axis Precision ball screw with rotary transmission · angle of rotation: ± 35° · axis arrangement in the workpiece B-axis S-axis simultaneous control electronics with continuous path progression and dynamic pre-calculation · hardware-based re operating system with standardized instruction set · FPGA-integrated processor · updateable hardware · real-time path cal dedicated hardware engines in the FPGA · four-quadrant control of the motors for particularly smooth running · multiple ar digital I/Os for controlling the peripherals · integrated inverter for synchronous and asynchronous motors, electronic gate Ethernet and USB interface Lighting RGB LED lighting with status display in the working chamber Camera system Integrated in the working chamber for easy remote support and possibility of internal recording	eal-time culation via nalogue and							
Rotary axis Backlash-free Harmonic-Drive® with highest concentricity · rotation angle: 360°, infinite A-axis Precision ball screw with rotary transmission · angle of rotation: ± 35° · axis arrangement in the workpiece B-axis Control unit 5-axis simultaneous control electronics with continuous path progression and dynamic pre-calculation · hardware-based re operating system with standardized instruction set · FPGA-integrated processor · updateable hardware · real-time path cal dedicated hardware engines in the FPGA · four-quadrant control of the motors for particularly smooth running · multiple a digital I/Os for controlling the peripherals · integrated inverter for synchronous and asynchronous motors, electronic gate Ethernet and USB interface Lighting RGB LED lighting with status display in the working chamber Camera system Integrated in the working chamber for easy remote support and possibility of internal recording	culation via nalogue and							
B-axis S-axis simultaneous control electronics with continuous path progression and dynamic pre-calculation - hardware-based re operating system with standardized instruction set - FPGA-integrated processor - updateable hardware - real-time path cal dedicated hardware engines in the FPGA - four-quadrant control of the motors for particularly smooth running - multiple a digital I/Os for controlling the peripherals - integrated inverter for synchronous and asynchronous motors, electronic gate Ethernet and USB interface Lighting RGB LED lighting with status display in the working chamber Camera system Integrated in the working chamber for easy remote support and possibility of internal recording	culation via nalogue and							
operating system with standardized instruction set · FPGA-integrated processor · updateable hardware · real-time path cal dedicated hardware engines in the FPGA · four-quadrant control of the motors for particularly smooth running · multiple a digital I/Os for controlling the peripherals · integrated inverter for synchronous and asynchronous motors, electronic gate Ethernet and USB interfaceLightingRGB LED lighting with status display in the working chamber Integrated in the working chamber for easy remote support and possibility of internal recording	culation via nalogue and							
LightingRGB LED lighting with status display in the working chamberCamera systemIntegrated in the working chamber for easy remote support and possibility of internal recording								
Camera system Integrated in the working chamber for easy remote support and possibility of internal recording								
ATB Integrated Administrator Tool Board (ATB) for 30 tools								
SPINDLE								
General High-frequency spindle, synchronous with pneumatic tool clamping - sealing air to prevent debris from entering - automatic con	ne cleaning							
Speed Up to 60,000 rpm								
Power Peak power (Pmax): 500 watts · nominal power (S6): 450 watts · continuous power (S1): 300 watts								
Bearing 4-fold hybrid ceramic ball bearing · concentricity deviation at inner cone < 3 µm								
Collet Stainless steel collet for tools with 3 mm shank diameter and max. 40 mm total length								
AUTOMATION								
Tool change Tool magazine for 16 tools, removable - length measurement and tool breakage monitoring via precision measuring key - access of chamber flap, safety-locked	via working							
PROCESSING MODES								
Dry Air nozzles on the spindle · hose connection for external suction unit on the side of the housing · Vacuum sensor for monit suction unit · 24 V switch output for controlling suction units · loniser with 3 ion nozzles · disc change in DIRECT DISC Tech								
CONNECTION REQUIREMENTS								
Compressed air 6 bar: 50 l/min to 8 bar: 64 l/min (without ionisation) · 6 bar: 80 l/min to 8 bar: 102 l/min (with ionisation) · air purity accores 8573-1:2010	rding to ISO							
Power 100-240 volts · 50/60 Hz, 640 watts								
Extraction System Extraction filter class M, 2500 l/min extraction capacity at 220 hPA								
Data 10/100/1000 Mbit/s BaseT port (auto-sensing) Ethernet via RJ-45 socket								
ENVIRONMENTAL CONDITIONS								
Operating temperature Between 10 °C and 35 °C								
Air moisture Max. 80 % (relative), non-condensing APPROVALS								
All models CE, VDE								
North America model UL, FCC (according to ANSI/UL 61010-1)								
DIMENSIONS & WEIGHTS								
Dimensions (W/D/H) 450 × 545 × 630 mm with closed flap and drawer 450 × 695 × 680 mm with open flap and drawer								
Footprint (W/D) 375 × 260 mm								
Weight 91 kg								
SCOPE OF DELIVERY								
CAM Software DENTALCAM software included								
Holder systems 3-fold block holder								
screws · tool magazine cover · Torx and Allen wrenches · emergency release key · drill bit (tool positions) · measuring pin	Spindle service set · calibration set incl. stirrup measuring screw · working area crevice nozzle · tool magazine inserts (2 pieces) · spare screws · tool magazine cover · Torx and Allen wrenches · emergency release key · drill bit (tool positions) · measuring pin · compressed air hose with pressure reducer · power cable · Ethernet network cable · carrying aid for transporting the machine · operating manual							
Subject to changes and errors.								
)							











Master dental technician and owner of INDIVIDUALIS, Milling center for innovative dental technology, Rottenburg, Germany



No matter what you have in mind, the K5+ guarantees fast workflows and provides you with optimum support during production.



CREATING PERFECTION.

For more than 30 years.

As CAM solution provider, vhf thoroughly develops and produces every single milling machine and the perfectly matching tools and CAM software. Everything from one source. Made in Germany.

Support. A topic close to our hearts.

The service of your machine is important to us: We train our sales partners according to the highest requirements – so you receive first-class support for your R5.

GET IN TOUCH.

HQ Europe

vhf camfacture AG Lettenstraße 10 72119 Ammerbuch Germany +49 7032 97097 000 info@vhf.de | vhf.de

Asia

vhf Inc. 80 Davids Drive, Suite 5 Hauppauge, NY 11788 USA +1 631 524 5252 info@vhf.com | vhf.com

North America

vhf Trading (Shanghai) Co., Ltd. Room 2902, Building T1, Tianshan SOHO, No. 421 Ziyun Road, Changning District, Shanghai China

asia@vhf.de | asia.vhf.de





